The orders



Pizza Normale

Five of each player's orders are simple orders showing just the ingredients available in the game. To be properly baked, the ingredients shown must be face up on the table when the order is turned up. As always, the player, whose order it is, may add ingredients from his hand to complete the order. Each player also has three special pizzas, which are completed in the same way: from the face up ingredients on the table and/or from the player's hand. These orders are described below:



Pizza Bombastica

To properly bake this pizza, a player needs at least 15 ingredients of any kinds. If more than 15 ingredients are face up on the table, **all of them** are used for the pizza. Thus, after this pizza is delivered, there are no face up ingredient cards on the table!



Pizza Monotoni

To properly bake this pizza, a player needs 1 of his personal ingredient (shown on the card) and 6 ingredients of a single different kind. This different ingredient is shown on the card by a "J" (for joker). The player whose order card is turned over chooses the ingredient when it is turned over. In no case can the player choose his personal ingredient as the joker.



Pizza Minimale

To properly bake this pizza, a player needs 1 of his personal ingredient (shown on the card) and 3 ingredients of a single different kind. This different ingredient is shown on the card by a "?". The different ingredient is the ingredient that has the fewest cards face up on the table. If more than one ingredient ties with the fewest, the player whose order card is turned over chooses the ingredient. In no case can the player choose his personal ingredient or an ingredient with no cards face up on the table.

Example: The following ingredients are face up on the table: 2 pepper, 2 salami, 2 mushroom, and 3 pineapple. Next, Alberto's (green) Pizza Minimale order is turned over.
The order requires I pepper and 3 of a different ingredient. Three ingredient kinds tie for
fewest cards showing on the table: pepper, salami, and mushroom. As pepper is Alberto
personal ingredient, he may not choose this as the different ingredient. Also, as there
are no olives showing, Alberto may not choose olives for the different ingredient. Thus,
Alberto must choose between salami and mushroom. If he has a third salami or mushroom card in his hand, he can place this on the table and properly bake his Pizza Minimale.

Author: Uwe Rosenberg **Illustration:** Franz Vohwinkel

© 1998 ABACUSSPIELE Verlags GmbH & Co. KG, Frankfurter Str. 121, D-63303 Dreieich. Made in Germany. All rights reserved. www.abacusspiele.de





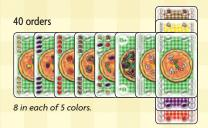


Who is the best pizza maker?

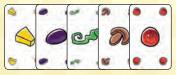
In this delicious card game, the players are pizza makers. The players take orders from the waiters and ingredients from the supply. They put them all together in the oven and bake. When all the ingredients are used up, the players open the oven to discover which pizzas were baked properly, and which were not. The players take back their orders for their improperly baked pizzas so they can try again in the next round. After three rounds, the player who has delivered the most pizzas is the best pizza maker and the winner!

Contents

There are two different kinds of cards.



65 ingredients



13 each of pineapple, olive, pepper, mushroom and salami.

Preparation

- With fewer than 5 players remove ingredient cards: with 4 players remove one of each ingredient and return them to the box, with 3 players remove three of each, and with 2 players remove five of each.
- Shuffle the ingredient cards and deal 6 to each player. They take them as their starting hands.
- Place the rest of the ingredient cards face down as a supply in the middle of the table.
- Each player takes a set of eight orders (with matching backs), shuffles them, and places them face down on the table. This is each player's waiter. Then each player draws the first order card from their waiter and adds it to his hand.
- The oven is next to the supply. The oven is a face up discard stack. The players play their ingredient and order cards on the oven.
- The players choose a starting player and the others follow in clockwise order.

A game round

Put pizzas in the oven

On a player's turn, he **must** place at least one ingredient card from his hand in the oven: he places the ingredient card(s) face up on the discard stack next to the supply. A player may place more than one card in the oven on his turn, but they must all be the **same kind** of ingredient. After placing the ingredients, the player announces the number and kind placed, e.g. "three salami".

Next, the player may place 1 order card from his hand face up in the oven: he places the order card face up on the discard stack next to the supply. Players should place

oven supply or waiter

supply or waiter

hand

e ingredients needed to properly bake the pizza are

order cards when they believe that all the ingredients needed to properly bake the pizza are already in the oven. Players may never check the contents of the oven (the oven cards are stacked so only the topmost card can be seen), but must wait until the end of the round when all pizzas are taken from the oven to learn if their pizzas are properly baked.

Finally, the player draws enough cards to return his hand size to seven cards. The player must, however, draw cards only from the supply **or** from his waiter, and not both during a turn. The player's turn is done and his left neighbor takes his turn.

Important: If a player has no more ingredient cards in his hand he must draw from the supply. When a player draws cards from the supply or his waiter and there are not enough cards there to fill his hand, he takes only the cards that are there and, thus, takes his next turn with fewer than seven cards.

As soon as a player draws the last card from the supply, the round ends. This player will be the **starting player** of the next round. Additionally he now takes the pizzas from the oven.

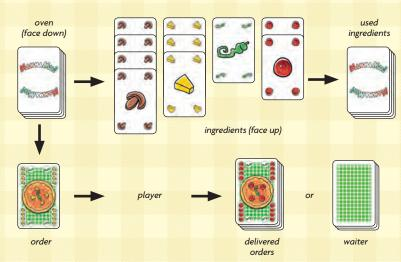
Example: It is Alberto's (green) turn. He takes 3 salami cards from his hand and places them face up in the oven (places them on the discard stack). He says aloud, "Three salami!" Next, he places his order with 4 salami and 1 pepper showing on it in the oven (face up on top of the discard stack). He decides to draw from his waiter stack, but as there are only three cards there, takes all three and must play with only 6 cards until his next turn, when he can again fill his hand to 7 cards.

Take the pizzas from the oven

The player takes the cards from the oven and turns them over in his hand so they are face down. He may not change the order of the cards in the oven! Now he turns over cards from the oven, one at a time, and sorts the ingredient cards by placing them face up on the table.

When he turns over an order card, the players check to see if all the necessary ingredients for the pizza are available in the sorted ingredients on the table:

If all the necessary ingredients are there, the pizza is properly baked. The player, whose order was turned over, takes the order and places it face up next to his waiter to show it has been delivered. The ingredients used in this pizza are now put aside face down in a stack for used ingredients.



• If one or more ingredients are missing, the player, whose order was turned over, may add missing ingredient cards from his hand to complete the order. If he can add all the missing ingredients, his pizza is properly baked. If the player cannot complete the pizza, he puts the order card face down on the bottom of his waiter stack.

Unused ingredients remain face up on the table.

Example: As shown above, the following ingredients are on the table: 4 mushroom, 3 pineapple, 1 pepper and 2 salami. Next, an order card shows up: 4 pineapple and 1 pepper for Alberto (green). As there are not enough pineapple cards on the table (3 instead of 4), Alberto adds 1 pineapple card from his hand to complete the order. The five ingredient cards (4 pineapple and 1 pepper) are put aside on the used ingredients stack. Alberto takes his order card and places it face up in his delivery stack. The unused ingredient cards remain on the table and the next card from the oven is turned over.



The player continues to turn over cards from the oven until all have been turned over. After all oven cards have been turned over, he collects all the unused ingredient cards from the table. He puts them face up on the table as the new oven stack for the next round.

The used ingredient cards (that were used to complete properly baked pizzas) are shuffled to form a new supply, which is placed face down on the table. The player who took the pizzas from the oven now begins the next round.

Important: It can occur that a player has no ingredient cards to play on his turn. When this occurs, he must pass, playing no cards (not even an order card). He then draws cards from the supply to fill his hand to seven cards.

Game end and scoring

The game ends after the oven has been emptied and any properly baked pizzas in it delivered for the third time. The winner is the player who has delivered the most pizzas (has the most order cards in his delivery stack). If two or more players tie with the most, the player among them with the most ingredients left in his hand is the winner.